### •

# **Applications**

Make	Model	Year	Туре
Audi	A1/A1 Sportback		TFSI g-tron
	A3 Cabrio	2012-2016	
	A3 Saloon	2012-2016	
	A3/A3 Sportback		
	0.3		
Seat	Leon	2012-2016	TSI LPG TGI
Seat	Leon ST	2012-2010	
Skoda	Fabia III		CNG
	Fabia III Estate	2013-2016	
	Octavia III		
Volkswagen	Golf VII		GTE Hybrid Hybrid TSI MultiFuel TSI BlueMotion
	Jetta		
	Passat		
	Golf SV/Sportsvan		
	Golf VII		
	Golf VII Estate	2012-2016	
	Golf VII Wagon	2012-2010	
	Golf SV/Sportsvan		
	Golf VI Cabrio		
	Golf VII Estate	<b>X(C)</b>	
	Golf VII Wagon		
	Polo		

Engine Code	
1.2	CJZA, CYVB, CJZB, CYVA, CJZC, CJZD, CYVD
1.4	CZCA, CXSB, CMBA, CXSA, CPWA, CHPB, CHPA, CUKB, CRJA, CUKC, CZDA, CPVA, CPVB



Our products are designed to be used correctly and with care for the purpose for which they are intended. No liability is accepted by Sonic for incorrect use of any of our products, and Sonic cannot be held responsible for any damage to personnel, property or equipment when using the tools. Incorrect use will also invalidate the warranty.

If applicable, the applications database and any instructional information provided has been designed to offer general guidance for a particular tool's use and while all attention is given to the accuracy of the data no project should be attempted without referring first to the manufacturer's technical documentation (workshop or instruction manual) or the use of a recognised authority such as Autodata.

It is our policy to continually improve our products and thus we reserve the right to alter specifications and components without prior notice. It is the responsibility of the user to ensure the suitability of the tools and information prior to their use.

**Instructions** 

Engine Timing Kit VAG Petrol Tsi - 1.2, 1.4



WWW.SONIC-EQUIPMENT.COM





# 829069 - Engine Timing Kit

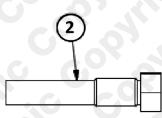
#### Description:

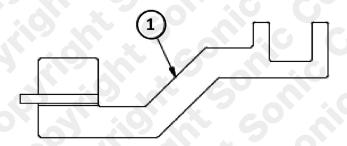
The 829069 kit has been designed to offer the essential tools required to allow the engine timing to be set on the new generation 1.2/1.4 of TSi VAG petrol engines.

The kit includes an specially designed cam-locking bar that is equivalent to the OEM tools.

# Components

Ref	Comp	OEM	Description
1	4880309	T10494	Camshaft Alignment Tool
2	4880199	T10340	Crankshaft Alignment Pin

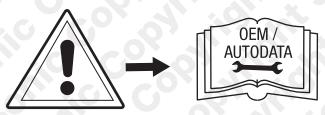





#### Instructions

The following instructions are for guidance only. Please refer to OEM derived data such as the vehicles manufactures own data or Autodata.

The use of these engine timing tools is purely down to the user's discretion and Sonic cannot be held responsible for any damage caused what so ever.



Crankshaft Locking Pin – use component 2 lock the crankshaft in its timed position. Component 2 screws in to the block as shown and the crankshaft rear web should sit against the end of the pin with the engine set at TDC number 1 cylinder.



Component 1 is used to lock both Camshafts in their timed positions in relation to each other. Fit as shown after fitting component 2 with the engine set at TDC No1 cylinder. Component 1 fit at the rear of the camshafts once blanking plugs have been removed.





