

## Hydraulic Cylinder, 28t



10/2021

KL-0040-2800





## www.gedore-automotive.com

#### **GEDORE Automotive GmbH**

Breslauer Straße 41 78166 - Donaueschingen Postfach 1329 78154 Donaueschingen - GERMANY T +49 (0) 771 / 8 32 23-0 F +49 (0) 771 / 8 32 23-90 info.gam@gedore.com www.gedore-automotive.com

#### **GEDORE WELTWEIT / GEDORE WORLDWIDE**


Weltweite GEDORE Servicestellen / Niederlassungen finden Sie im Internet unter: www.gedore.com Worldwide GEDORE service centers / offices are listed on the Internet at: www.gedore.com

#### GEDORE TOOLS, INC.

Only for USA, Canada & Mexico Sólo para EE.UU., Canadá y México Seulement pour les USA, le Canada et le Mexique

7187 Bryhawke Circle, Suite 700 North Charleston, SC 29418, USA Phone +1-843 / 225 50 15 Fax +1-843 / 225 50 20 info@gedoretools.com





NOTE: A hydraulic pump such as KL-0215-35 M28 or KL-0215-37 M28 will be required to drive the Hydraulic Cylinder KI -0040-2800

### Accessory: Thread adaptors for hydraulic cylinder









KL-0040-2520 KL-0040-2521

KL-0040-2523

KL-0040-2522

#### Accessory: Hydraulic couplings



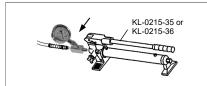


KL-0215-322

KL-0215-321

#### Accessory: Pressure gauge





#### Accessory: KL-0040-2890 Safety Belt





## KL-0040-2800 Hydraulic Cylinder (28t)

## Field of Application

Due to its special design as a hollow piston cylinder, the KL-0040-2800 hydraulic cylinder can be used to perform pulling as well as pushing operations, in conjunction with the corresponding spindles available as accessories

#### Scope of Delivery:

Part No.	Description	Qty
KL-0040-2800	Hydraulic Cylinder, 28t (assembled)	1
KL-0040-2520	Adaptor, 3/8"	1
KL-0215-322	Coupling half, cylinder side	1

## **Warnings and Notes**

- Any work on vehicles should only be performed by qualified specialist personnel observing and complying with the directions, provisions, and safety regulations specified by the vehicle manufacturer.
- Always refer to the vehicle manufacturer's data and instructions as only these apply to all work that is carried out on the vehicle.
- Before each use, visually check the tool to make sure that it is not damaged.

## Attention

- Use safety belt KL-0040-2890 to secure tool against falling.
- Always keep all parts of your body away from the line along which the hydraulic cylinder extends or retracts.
- When working with hydraulic tools, specific safety precautions need to be taken and observed.

#### Accessories

#### **Thread Adaptor**

If an already existing hydraulic pump is to be used as a drive for the KL-0040-2800 hydraulic cylinder, it is important that the hydraulic pump is fitted with a hose or coupling having a 3/8" NPT connection. If the pump (with hose and coupling) has a different connection size, a thread adaptor will be needed. (See table).

Part No.	Description	
KL-0040-2520	Adaptor, 3/8"NPT to 1/4"NPT	(e.g. Gedore, Longus, Rodcraft)
KL-0040-2521	Adaptor, 3/8"NPT to M16×1.5	(e.g. Matra)
KL-0040-2522	Adaptor, 3/8"NPT to M18×1.5	(e.g. Weber)
KL-0040-2523	Adaptor, 3/8"NPT to G1/4"	(e.g. Nike)
NOTE: The hydraulic cylinders from von Blackhawk, Car Bench, Celette,		
Enerpac, OTC and Yale are equipped with 3/8"NPT connections.		

### Couplings (for KL-0215-35, -36 or -37)

Part No.	Description
KL-0215-321	Coupling half, hose side, 1/4"NPT
KL-0215-322	Coupling half, cylinder side, 1/4"

#### KL-0040-2829 - Pressure Gauge

The pressure gauge needs to be screw-fitted between the hydraulic pump and hydraulic hose so as to allow the hydraulic pressure to be monitored during operation.

The pressure gauge features an additional tonne scale that is specifically adapted to our KL-0040-2800 hydraulic cylinder. (E.g. for KL-0215-35 or KL-0215-36)

Measuring range	1000 bar
Pressure gauge Ø	71mm
Connection thread	1/4" NPT

#### KL-0040-2828 - Pressure Gauge

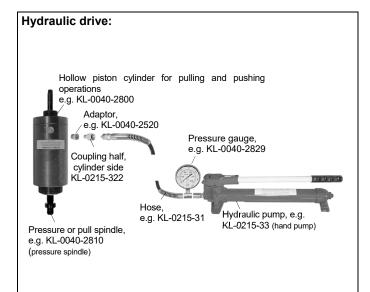
Like the KL-0040-2829, but with 3/8" NPT connection thread . (E.g. for KL-0215-37)

#### KL-0040-2890 Safety Belt

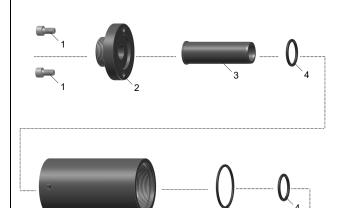
By attaching the safety belt KL-0040-2890 to the vehicle and to the hydraulic cylinder KL-0040-2800 the latter is prevented from falling.

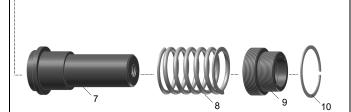






## Spare Parts List: KL-0040-2800 Hydraulic Cylinder





#### Accessory: KL-0215-35 M28 Hydraulic Hand Pump



## Technical Data: KL-0040-2800 - Hydraulic Cylinder

Admissible maximum force:	285kN (28t)
Maximum stroke:	50mm
Maximum oil volume:	216.3cm³
Piston area:	40.6cm²
Through bore in hollow piston:	M24
Retaining thread (pushing side):	2 ¾ "-16 UN
Retaining thread (pulling side):	M42×2
Cylinder external diameter	99mm
Cylinder overall height (piston retracted):	235mm
Cylinder overall height (piston extended):	285mm
Oil connection:	3/8"NPT
Weight:	9.6kg
Hydraulic oil:	HLP 46 or HLPD 46

# Spare Parts List KL-0040-2800 Hydraulic Cylinder

Pos.	Part No.	Description	Qty
	KL-0040-2800	Hydraulic Cylinder, 28t	1
	composed of:		
1	KL-0035-0018	Cheese Head Screw, M10x16	2
2	KL-0040-2805	Adaptor	1
3	KL-0040-2803	Inner tube	1
4	KL-0040-2808	Sealing Ring, Ø 43mm	2
5	KL-0040-2801	Housing	1
6	KL-0040-2807	Sealing Ring, Ø 80mm	1
7	KL-0040-2802	Piston	1
8	KL-0040-2806	Compression Spring	1
9	KL-0040-2804	Threaded Ring	1
10	KL-0040-2809	Circlip SB85	1

# Accessory: KL-0215-35 M28 Hydraulic Hand Pump

The hydraulic hand pump **KL-0215-35 M28** can be used in conjunction with the **KL-0040-2800** hydraulic cylinder as a drive for our pulling and pressing devices.

#### NOTE:

When operating the pump, the hydraulic pressure and necessary force can be monitored at pressure gauge **KL-0040-2829** (supplied with the tool set). The pressure gauge features an additional tonne scale which is precisely adapted to our **KL-0040-2800** hydraulic cylinder (28t).

## Scope of Delivery: (KL-0215-35 M28)

Part No.	Description	Qty
KL-0215-35 M28	Hydraulic Hand Pump	1
composed of:		
KL-0215-33	Hydraulic Hand Pump (without hose)	1
KL-0215-31	Hydraulic Hose, 1.8m, with hose-side coupling half	1
KL-0215-322	Coupling half, cylinder side, 1/4"NPT	1
KL-0040-2520	Adaptor 3/8"NPT to 1/4"NPT	1
KL-0040-2829	Pressure Gauge	1

Weight: 7.5kg
Maximum pressure: 700 bar

